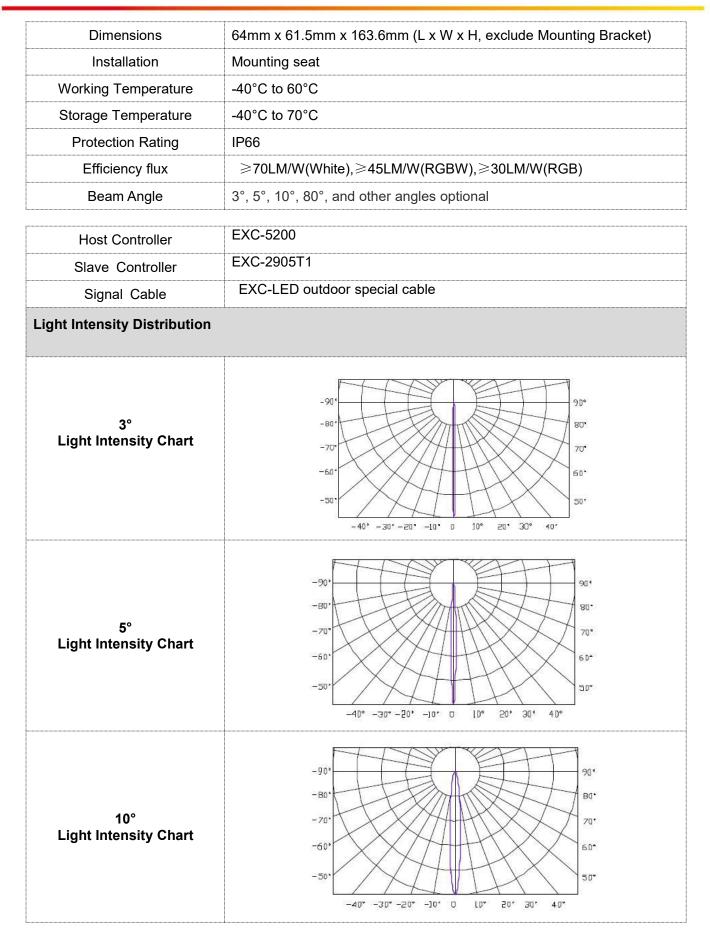


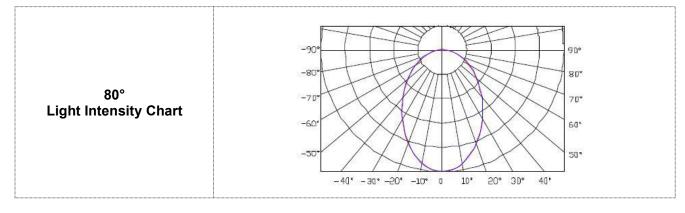
EXC-B60ARL LED Flood Light	
	Description
	EXC-B60ARL series consists of full-color large-power ultra-narrow spotlights with high-strength aluminum-alloy housing specially designed by EXC for outdoor landscape lighting. It is equipped with 3° professional lens. Each light is a separate lighting pixel, and each pixel can realize 65536 grades gray scale changing. It could be used for illumination in specific areas or landscape wash lighting, applicable on building facades, bridges, stages, etc.
Application Environment: Indoor	Features
Outdoor	 The newest generation technology: DMX512 parallel bus design
	• High strength aluminum and low thermal resistance path cooling design
	High reliability modularization design
	 Outdoor lighting protection and electrostatic discharge (ESD) protection design
	Load safety design
	 Projection distance: 5m

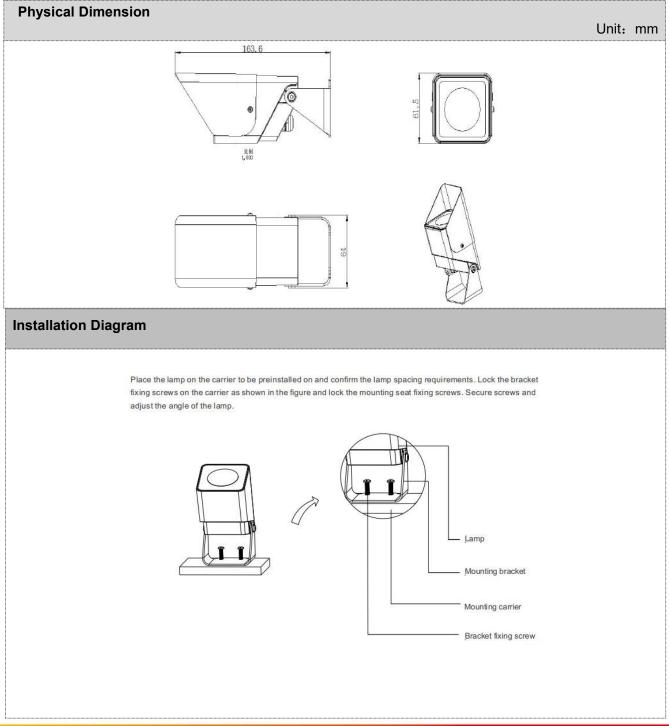
Basic Specifications	
Color Range	W, RGB, RGBW
Working Voltage	DC 24V
Max. Power Consumption	3W/7.5W
Light Source	1PCS High Power LEDs
LED chip Brand	Optional(Cree, OSRAM, Lumileds, Epistar, etc)
CRI	80
Control	DMX512, ON/OFF
Source Life	50,000 h
Housing	High Strength Aluminum
Cover	Tempered glass
Weight	0.5Kg







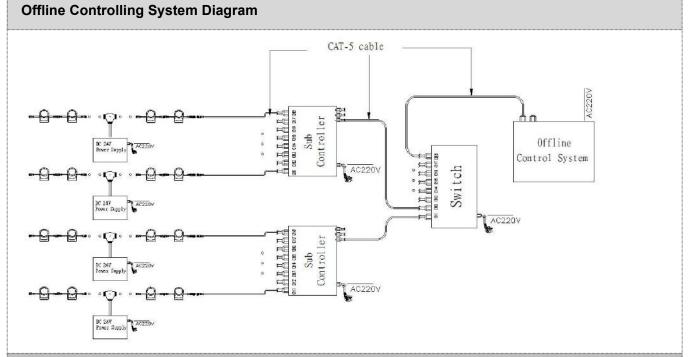




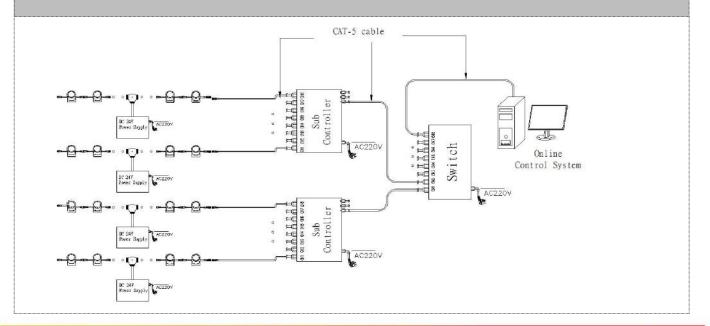


System connection diagram:

- 1. Host controller should connect with slave controller. Working voltage for controllers are AC220V.
- On-line main controller should connect with slave controller, on-line main controller and sub controller working voltage are AC220V.
- 3、each sub-controller with 8 ports, with each port 512 pixels, supporting data converter, supports 100 meters ultra-long haul transmission.
- 4. The CAT-5 e. cable distance should be within 100 meters between host controller and slave controller, between slave controllers and switch, etc.



Online Controlling System Diagram



深圳爱克莱特科技股份有限公司 Shenzhen EXC-LED Technology Co., Ltd



